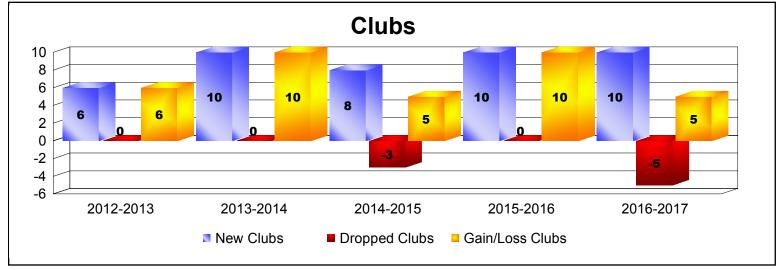
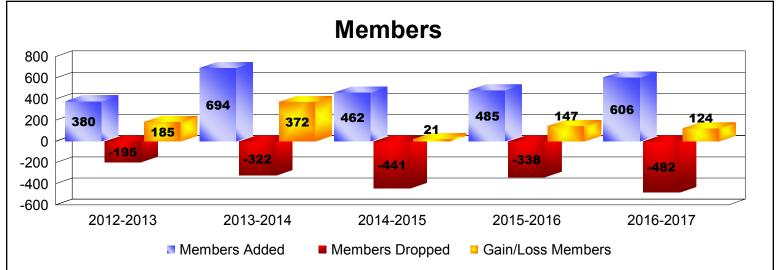
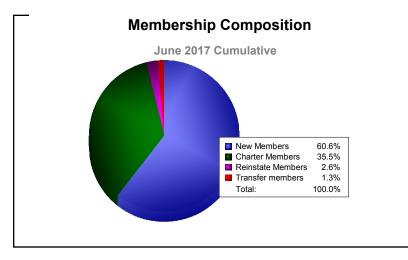
District 404 B2

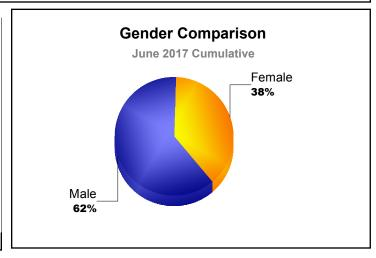
As of June 2017 Cumulative

Year	New Clubs	Dropped Clubs	Gain/ Loss Clubs	New Members	Charter Members	Reinstate Members	Transfer Members	Total Member Added	Total Members Dropped	Gain/ Loss Members
2012-2013	6	0	6	162	134	81	3	380	-195	185
2013-2014	10	0	10	376	277	39	2	694	-322	372
2014-2015	8	-3	5	246	185	29	2	462	-441	21
2015-2016	10	0	10	246	219	18	2	485	-338	147
2016-2017	10	-5	5	367	215	16	8	606	-482	124
Average	9	-2	7	279	206	37	3	525	-356	170









MBR0065 Page 1 of 1 7/21/2017 12:51:40PM